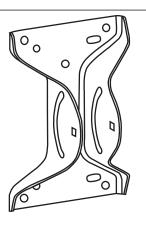


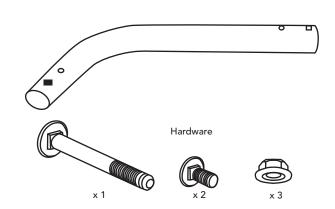
Universal Antenna Mount: Installation Guide Model# AVM-ANCPM-U1

Contents

Base x 1
Pole x 1
M6 pivot Bolt x 1
M6 adjusting bolt x 2
M6 serrated flange nut x 3

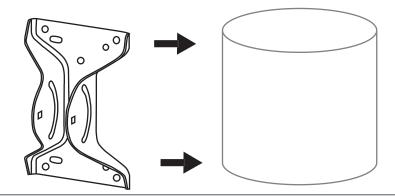
- *Tools required:
- -10mm wrench





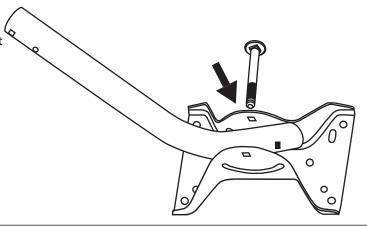
Step 1:

Install the base to the mounting surface.



Step 2:

Install the pole to the base using the pivot bolt and secure with the flange nut.



Step 3:

Place the adjusting bolts through the pole with the threads facing out Secure the adjusting bolts with the flange nuts.